The Annual Quality Assurance Report (AQAR) of the IQAC

All NAAC accredited institutions will submit an annual self-reviewed progress report to NAAC, through its IQAC. The report is to detail the tangible results achieved in key areas, specifically identified by the institutional IQAC at the beginning of the academic year. The AQAR will detail the results of the perspective plan worked out by the IQAC. (*Note: The AQAR period would be the Academic Year. For example, July 1, 2016 to June 30, 2017*)

```
Part – A
```

AQAR for the year (for example 2013-14) 2016-17 I. Details of the Institution P.T.C. Education Society's S S M M Arts, Science & Commerce 1.1 Name of the Institution College, Pachora. 1.2 Address Line 1 Bhadgaon Road Near Kaila Devi Temple Address Line 2 Pachora City/Town Maharashtra State 424201 Pin Code info@ssmmcollege.ac.in Institution e-mail address 02596-245314 Contact Nos. Dr B. N. Patil Name of the Head of the Institution:

Tel. No. with STD Code:				02596-245314, 245100				
Mobile:			9421738326					
Name of the IQAC Co-ordinator:			nator:	Dr N. M. N	lerkar.			
Mobile:			[94233979	45			
IQAC e-mail address:				nmnerkar	@yahoo.in			
1.3 NA	1.3 NAAC Track ID (For ex. MHCOGN 18879) 12565 OR							
(F Th	or Exan iis EC n	ecutive Com nple EC/32/A to. is availabl stitution's Ac	&A/143 dat e in the righ	ted 3-5-200 nt corner- b	4. Longottom	/039, Dated:- 10 th March 2012		
1.5 We	ebsite a	ddress:	[www.ssm	mcollege.ac.in			
	Web-link of the AQAR: <u>http://www.ssmmcollege.ac.in/AQAR2016-17.doc</u>							
1.6 Ac	1.6 Accreditation Details							
S	l. No.	Cycle	Grade	CGPA	Year of Accreditation	Validity Period		
	1	1 st Cycle	В	-	2004	5 Years		
	2	2 nd Cycle	В	2.80	2012	5 Years (8 th March, 2017)		

1.7 Date of Establishment of IQAC: DD/MM/YYYY

17/04/2004

1.8 Details of the previous year's AQAR submitted to NAAC after the latest Assessment and Accreditation by NAAC ((for example AQAR 2010-11submitted to NAAC on 12-10-2011)

- i. AQAR --30/09/2012 -(2011-12)
- ii. AQAR—19/09/2013—(2012-13)
- iii. AQAR—17/09/2014—(2013-14)
- iv. AQAR—28/09/2015—(2014-15)
- v. AQAR-22/09/2016-(2015-16)
- 1.9 Institutional Status

University	State V Central Deemed Private
Affiliated College	Yes 🗸 No
Constituent College	Yes No V
Autonomous college of UGC	Yes No V
Regulatory Agency approved In	stitution Yes No V
(eg. AICTE, BCI, MCI, PCI, NC	CI)
Type of Institution Co-educa	tion V Men Women
Urban	Rural V Tribal
Financial Status Grant-i	n-aid \bigvee UGC 2(f) \bigvee UGC 12B \checkmark
Grant-in-	aid + Self Financing Totally Self-financing
1.10 Type of Faculty/Programme	
Arts V Science	Commerce \bigvee Law PEI (Phys Edu)
TEI (Edu) Engineer	ing Health Science Management
Others (Specify)	YCMOU, Open University, Nasik, Study Centre, UG & PG

1.11 Name of the Affiliating University (for the Colleges) North Maharashtra University, Jalgaon.


1.12 Special status conferred by Central/ State Government-- UGC/CSIR/DST/DBT/ICMR etc

Autonomy by State/Central Govt. / Univ		SIN/DS1/DD1/ICMR etc
University with Potential for Excellence	X	UGC-CPE X
DST Star Scheme	X	UGC-CE X
UGC-Special Assistance Programme	x	DST-FIST X
UGC-Innovative PG programmes	X	Any other (<i>Specify</i>) X
UGC-COP Programmes	X	
2. IQAC Composition and Activ	ities	
2.1 No. of Teachers	08	
2.2 No. of Administrative/Technical staff	02	
2.3 No. of students	02	
2.4 No. of Management representatives	03	
2.5 No. of Alumni	02	
2. 6 No. of any other stakeholder and community representatives	01	
2.7 No. of Employers/ Industrialists	01	
2.8 No. of other External Experts	01	
2.9 Total No. of members	20	
2.10 No. of IQAC meetings held	02	

2.11 No. of meetings with various stakehol	lders:	No.		Faculty	02	
Non-Teaching Staff Students	02	Alumni	01	Others	01	
2.12 Has IQAC received any funding from	UGC of 3 Lak		vear?	Yes V	No	
If yes, mention the amount		115				

2.13 Seminars and Conferences (only quality related)

(i) No. of Seminars/Conferences/ Workshops/Symposia organized by the IQAC



2.15 Plan of Action by IQAC/Outcome

2.15

The plan of action chalked out by the IQAC in the beginning of the year towards quality enhancement and the outcome achieved by the end of the year *

Plan of Action	Achievements				
1. Renovation of Toilet Work	Both the works completed.				
2. The Work of Internal Roads.					
* Attach the Academic Calendar of the ye	par as Annexure.				
Whether the AQAR was placed in statutory body Yes \bigvee No Management \bigvee Syndicate Any other body Provide the details of the action taken					
 The LMC has gone through with some suggestions. 	n the action plan, approved the same				

Criterion – I

I. Curricular Aspects

1.1 Details about Academic Programmes

Level of the Programme	Number of existing Programmes	Number of programmes added during the year	Number of self-financing programmes	Number of value added / Career Oriented programmes
PhD				
PG	02			
UG	03			
PG Diploma	00			
Advanced Diploma	00			
Diploma	00			
Certificate	00			
Others (YCMOU)	01			
Total	06			
Interdisciplinary				
Innovative				

1.2 (i) Flexibility of the Curriculum: CBCS/Core/Elective option / Open options (ii) Pattern of programmes:

Pattern	Number of programmes
Semester	Arts, Science & Commerce
Trimester	
Annual	

1.3 Feedback from stakeholders* (On all aspects)	Alumni	Parents		Employers		Students	٧	
Mode of feedback :	Online	Manual	٧	Co-operating	g scho	ols (for PI	EI)	

*Please provide an analysis of the feedback in the Annexure

1.4 Whether there is any revision/update of regulation or syllabi, if yes, mention their salient aspects.

The affiliating university has revised the syllabus for UG classes and the same is implemented

1.5 Any new Department/Centre introduced during the year. If yes, give details.

NO Please.

Criterion – II

2. Teaching, Learning and Evaluation

2.1 Total No. of permanent faculty

Total	Asst. Professors	Associate Professors	Professors	Others
28	05	21	02	00

2.2 No. of permanent faculty with Ph.D.

2.3 No. of Faculty Positions Recruited (R) and Vacant (V) during the year

Asst. Professors		Associate Professors		Professors		Others		Total	
R	V	R	V	R	V	R	V	R	V
05	08	21		02			-	28	08

2.4 No. of Guest and Visiting faculty and Temporary faculty 05

12	02

2.5 Faculty participation in conferences and symposia:

• • •		•	
No. of Faculty	No. of Faculty International level		State level
Attended	05	22	30
Presented papers	05	22	20
Resource Persons		04	04

09

2.6 Innovative processes adopted by the institution in Teaching and Learning:

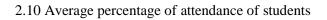
- 1. ICT Facilities such as computer, Internet, LCD Projector etc.
- 2. Earn and Learn Scheme, Financial help to poor students
- 3. Career Counselling
- 4. Bridge and Remedial courses
- 5. Competitive Examination Guidance Centre
- 2.7 Total No. of actual teaching days during this academic year

192

- 2.8 Examination/ Evaluation Reforms initiated by the Institution (for example: Open Book Examination, Bar Coding, Double Valuation, Photocopy, Online Multiple Choice Questions)
- 2.9 No. of faculty members involved in curriculum restructuring/revision/syllabus development as member of Board of Study/Faculty/Curriculum Development workshop

Unit Examinations are conducted by the affiliating University

05	02	05



79%

2.11 Course/Programme wise distribution of pass percentage: 2016-17

Title of the Programme	Total no. of students	Division				
Tiogramme	appeared	Distinction %	I %	II %	III %	Pass %
Arts	356	03	31	70	38	15
Science	90	19	15	30	04	02
Commerce	70		06	02	33	02

2.12 How does IQAC Contribute/Monitor/Evaluate the Teaching & Learning processes:

The Local Managing Committee chairman, The Principal and Heads look after the process. The Principal and the faculty meet four times to discuss the process.

2.13 Initiatives undertaken towards faculty development

Faculty / Staff Development Programmes	Number of faculty benefitted
Refresher courses	
UGC – Faculty Improvement Programme	
HRD programmes	
Orientation programmes	
Faculty exchange programme	
Staff training conducted by the university	04
Staff training conducted by other institutions	
Summer / Winter schools, Workshops, etc.	01
Others	01

2.14 Details of Administrative and Technical staff

Category	Number of Permanent Employees	Number of Vacant Positions	Number of permanent positions filled during the Year	Number of positions filled temporarily
Administrative Staff	20	10	01	
Technical Staff	10	04		

Criterion – III

3. Research, Consultancy and Extension

3.1 Initiatives of the IQAC in Sensitizing/Promoting Research Climate in the institution

1. The Faculty members are encouraged for M. Phil and Ph .D. Major and Minor research projects 2. Possible financial help and study leave permissible is provided.

3.2 Details regarding major projects

	Completed	Ongoing	Sanctioned	Submitted
Number	01			
Outlay in Rs. Lakhs	6,15,200			

3.3 Details regarding minor projects

	Completed	Ongoing	Sanctioned	Submitted
Number				
Outlay in Rs. Lakhs		1,35,000		

3.4 Details on research publications

	International	National	Others
Peer Review Journals	01		
Non-Peer Review Journals		06	12
e-Journals	03		08
Conference proceedings	02	10	12

3.5 Details on Impact factor of publications:

Range		Average		h-index		Nos. in SCOPUS]
-------	--	---------	--	---------	--	----------------	--	---

3.6 Research funds sanctioned and received from various funding agencies, industry and other organisations

Nature of the Project	Duration	Name of the	Total grant	Received
Nature of the Project	Year	funding Agency	sanctioned	
Major projects	2011-13	UGC	6,15,200	-
Minor Projects	2014-16	UGC	1,35,000	-
Interdisciplinary Projects			-	-
Industry sponsored			-	-
Projects sponsored by the University/ College			-	-
Students research projects (other than compulsory by the University)			-	-
Any other(Specify)			-	-
Total			7,50,200	-

3.7 No. of books published	i) W	ith ISBN No.	04 C	hapters in E	Edited Bo	ooks 02	
3.8 No. of University Depar	rtment		ds from			F	
	UGC- DPE	SAP	CAS		ST-FIST	ne/funds -	-
-	Autono INSPI		CPE CE		3T Star S	cheme (specify)	-
3.10 Revenue generated three	ough c	consultancy					
3.11 No. of conferences		Level	International	National	State	University	College
• 11 / 1 T ///	,•	Number			01	03	
organized by the Institu	tion	Sponsoring agencies					
3.12 No. of faculty served a	is expe	erts, chairpersor	as or resource p	ersons	06		
3.13 No. of collaborations		Internatio	nal Na	tional	_	Any other	02
3.14 No. of linkages created	l durin	g this year	02			L	
3.15 Total budget for resear	ch for	current year in	lakhs:				
From funding agency	U.G.C	From N	Management of	University	/College		
Total	1,35,0	000					
3.16 No. of patents received	l this y	<i>lear</i>					

Type of Patent		Number
National	Applied	
National	Granted	
International	Applied	
International	Granted	
Commencialized	Applied	
Commercialised	Granted	

3.17 No. of research awards/ recognitions received by faculty and research fellows Of the institute in the year

3.18

3.19

3.20

3.21

3.22

3.23

3.24

	Total	International	National	State	University	Dist	College		
18 No. of facult	ty from	the Institution		7					
who are Ph. I and students re	D. Guide	s	04						
.19 No. of Ph.D									
.20 No. of Resea	arch sch	olars receiving	the Fellows	ships (N	ewly enrolle	d + ext	isting ones)	
JRI		SRF	F	Project F	Fellows	A	Any other		
21 No. of stude	nts Parti	cipated in NSS	events:						
				Univers	sity level)4	State level		
				Nationa	l level	-	Internation	nal level	
.22 No. of stude	ents part	icipated in NCC	C events:						
				Univer	sity level	-	State leve	1	
				Nation	al level	-	Internatio	nal level	
.23 No. of Awa	rds won	in NSS:							
				Univers	sity level	-	State level		
				Nationa		-	Internation	nal level	
.24 No. of Awa	rds won	in NCC:							
				Univers	sity level	-	State level		
				Nationa	ll level	-	Internation	nal level	

3.25 No. of Extension activities organized



3.26 Major Activities during the year in the sphere of extension activities and Institutional Social Responsibility

- 1. N.S.S. activities along-with a NSS Camp for 7 Days
- 2. Blood Donation Camp
- 3. A Couple of lectures on social awareness
- 4. The college building and ground is made available for GOs and NGOs on their demand.

Criterion – IV

4. Infrastructure and Learning Resources

4.1 Details of increase in infrastructure facilities:

Facilities	Existing	Newly created	Source of Fund	Total
Campus area	13 Acres			13 Acres
Class rooms	20			20
Laboratories	10			10
Seminar Halls	01			01
No. of important equipments purchased $(\geq 1-0 \text{ lakh})$ during the current year.				
Value of the equipment purchased during the year (Rs. in Lakhs)	3-4 lakhs			
Others				

4.2 Computerization of administration and library

- 1. The Admission is online with the help of Maharashtra Knowledge Corporate Limited (MKCL)
- 2. The Library work is partly computerized. Manual distribution of library books is also observed
- 3. Reading room for students and staff

4.3 Library services:

	Existing		Newly	added	Total		
	No.	Value	No.	Value	No.	Value	
Text Books	36049	1999150	1248	156957	37297	2156107	
Reference Books	17564	2165956	314	111231	17878	2277187	
e-Books							
Journals	38	41136			38	41136	
e-Journals	N-List subscribed from 2012						
Digital Database							
CD & Video							
Others (specify)							

4.4 Technology up gradation (overall)

	Total Computers	Computer Labs	Internet	Browsing Centres	Computer Centres	Office	Depart- ments	Others
Existing	57	27	10		12	08		
Added	04		01		02	01		
Total	61	27	11		14	09		

4.5 Computer, Internet access, training to teachers and students and any other programme for technology Up gradation (Networking, e-Governance etc.)

1. Most of the departments are provided computers and internet connections, for the faculty and students

2. Computer lab is available for the science and commerce students

3. E-suvidha of the University for Students.

4.6 Amount spent on maintenance in lakhs :

 i) ICT
 2,59,352=00

 ii) Campus Infrastructure and facilities
 14,72,661=00

 iii) Equipments
 3,54,660=00

 iv) Others
 12,64,307=00

 Total:

 23,50,980=00

Criterion – V 5. Student Support and Progression

5.1 Contribution of IQAC in enhancing awareness about Student Support Services

- 1. Earn and Learn Scheme
- 2. Uwati Prabodhini and Uvati Sabha for Female students

UG

1825

PG

87

- 3. Internet facility for students
- 4. Books of Competitive examination in library

5.2 Efforts made by the institution for tracking the progression

- 1. The LMC regularly monitors the progress.
- 2. The Principal, Heads and faculty members also regularly meet and discuss the progress of the students

Ph. D.

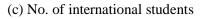
--


Others

3. Two internal mid-term tests.

5.3 (a) Total Number of students

	_				
(b) I	No. of	students	outside	the	state





No	%
941	52

Last Year					This Year						
General	SC	ST	OBC	Physically Challenged	Total	General	SC	ST	OBC	Physically Challenged	Total
416	154	30	1227	04	1831	890	119	12	800	04	1825

Demand ratio 1:2 Dropout % 4%

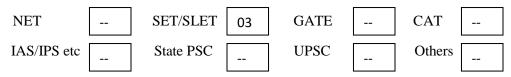
5.4 Details of student support mechanism for coaching for competitive examinations (If any)

- 1. Competitive examination centre.
- 2. Special lectures are arranged.
- 3. Separate book –case is maintained in the library

No. of students beneficiaries

250/300

5.5 No. of students qualified in these examinations



5.6 Details of student counselling and career guidance

1. A student counselling centre is run by the Psychology department.

No. of students benefitted

5.7 Details of campus placement

	Off Campus		
Number of Organizations Visited	Number of Students Participated	Number of Students Placed	Number of Students Placed

5.8 Details of gender sensitization programmes

1. Female student harassment cell is formed to take care of the problems of female students.

5.9 Students Activities

5.9.1 No. of students participated in Sports, Games and other events

State/ University level 08 Nati	ional level 07	International level	01
No. of students participated in cultural	events		
State/ University level 10 Nati	ional level	International level	

5.9.2 No. of medals /awards won by students in Sports, Games and other events

Sports : State/ University level	01	National level	01	International level	
Cultural: State/ University level	04	National level		International level	

5.10 Scholarships and Financial Support

	Number of students	Amount
Financial support from institution	130	26,400
Financial support from government	1138	21,23,335
Financial support from other sources	80	16,650
Number of students who received International/ National recognitions		

5.11 Student organised / initiatives

Fairs	: State/ University level	 National level	 International level	
Exhibition	n: State/ University level	 National level	 International level	

5.12 No. of social initiatives undertaken by the students

5.13 Major grievances of students (if any) redressed: ----

Criterion – VI

6. Governance, Leadership and Management

6.1 State the Vision and Mission of the institution

The College is established for opening opportunity of higher education for the wards of farmers in the nearby villages of Pachora and Pachora town.

6.2 Does the Institution has a management Information System

- 1. Web-Site
- 2. E-Mail
- 3. Prospectus
- 4. Newspaper Notifications
- 5. Notice-boards.

6.3 Quality improvement strategies adopted by the institution for each of the following:

6.3.1 Curriculum Development

The Curriculum is designed by the affiliating university and the same is implemented, however 5 to 6 faculty members contribute to design curriculum.

6.3.2 Teaching and Learning

Apart from the regular teaching,--1).Guest lectures are arranged .2) Expert lectures are also arranged. 3) The science and commerce students are taken to industrial visits.

6.3.3 Examination and Evaluation

- 1. The Semester examination is conducted by the university.
- 2. The college conducts mid-term examination

6.3.4 Research and Development

4 research guides are working in our college and they are guiding about 20 Ph.D. students

6.3.5 Library, ICT and physical infrastructure / instrumentation

The library is well equipped with more than 60,000 books, journals and magazines. The library work is partly computerized. Internet nodes are also provided to different departments

6.3.6 Human Resource Management

1. There is good interaction between students, faculty and the administration.

2. Weak and poor students are helped as and when required.

6.3.7 Faculty and Staff recruitment

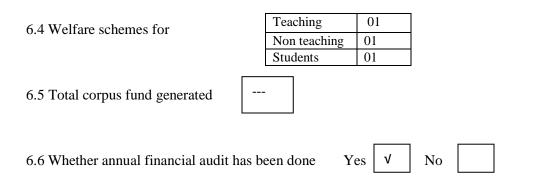
The faculty and staff recruitment is worked out as per the UGC, State Government and affiliating University norms, statutes & regulations.

6.3.8 Industry Interaction / Collaboration

The Commerce and science students are taken to different industries and bank for project and practical work.

6.3.9 Admission of Students

1. The admission process is online with the help of MKCL. The online forms are collected. Then the admission committee makes a scrutiny of the forms and a merit list is prepared as per the University and State Government norms.



6.7 Whether Academic and Administrative Audit (AAA) has been done?

Audit Type	External		Internal	
	Yes/No	Agency	Yes/No	Authority
Academic	Yes	University & State Govt.	Yes	LMC/ Principal
Administrative	Yes	University & State Govt.	Yes	LMC/ Principal

Yes

6.8 Does the University/ Autonomous College declares results within 30 days?

For UG Programmes

Yes	No	٧

For PG Programmes

	No	
--	----	--

6.9 What efforts are made by the University/ Autonomous College for Examination Reforms?

Not Applicable

6.10 What efforts are made by the University to promote autonomy in the affiliated/constituent colleges?

Not Applicable

- 6.11 Activities and support from the Alumni Association
 - 1. The alumni association has arranged a couple of programmes for the students
 - 2. One alumni member has donated Rs. 2 lakhs for stage in the mid of the open-space.

6.12 Activities and support from the Parent – Teacher Association

The parent-teachers association normally meets when there are some complaints. The teacher-parent association meets in the beginning of the aca in the beginning of the academic year.

6.13 Development programmes for support staff

The support staff is boosted for new trainings. Financial help is also provided as and when needed.

6.14 Initiatives taken by the institution to make the campus eco-friendly

- 1. A botanical garden is maintained near the college building.
- 2. Tree plantation near the compound wall is taken care of.
- 3. The water harvesting system is also well maintained .

Criterion – VII

7. Innovations and Best Practices

- 7.1 Innovations introduced during this academic year which have created a positive impact on the functioning of the institution. Give details.
 - 1. Earn and learn scheme for students.
 - 2. Internet facility.
 - 3. Competitive Examination awareness
 - 4. Financial help to poor students
- 7.2 Provide the Action Taken Report (ATR) based on the plan of action decided upon at the beginning of the year
 - 1. The LMC and the Principal discuss the plan of action and the possible action to be taken.

7.3 Give two Best Practices of the institution (please see the format in the NAAC Self-study Manuals)

- 1. Remedial and bridge courses.
- 2. Financial help to poor students
- 3. Feed-back by the students (of Teacher and the infrastructure)

*Provide the details in annexure (annexure need to be numbered as i, ii,iii)

Yes

7.4 Contribution to environmental awareness / protection

1. The department of Botany has maintained the tree –plantation, Botanical garden, water harvesting system and vermi-culture project.

7.5 Whether environmental audit was conducted?

No	٧
----	---

7.6 Any other relevant information the institution wishes to add. (for example SWOT Analysis)

- 1. The College has got a fine infrastructure.
- 2. Merit scholarships and prizes for students.
- 3. Financial help for weak students
- 4. Internet access to the students in the concerned departments
- 5. A placement cell is also needed.
- 6. Some professional courses are also necessary.

8. Plans of institution for next year

- 1. A Seminar hall.
- 2. Extension of library and laboratory
- 3. Renovation of the needy parts.

Name : Dr. N. M. Nerkar.

Name : Dr. B. N. Patil

Signature of the Coordinator, IQAC

Signature of the Chairperson, IQAC